Thank you for joining the weekly webinar! We are admitting audience members from the waiting room. **Please allow a few moments for the webinar to begin.**



HEALEY ALS Platform Trial

Weekly Q&A – April 13, 2023



MGH	MASSACHUSETTS
1811	GENERAL HOSPITAL
MGH 1811	TH ROOM CHICODE HO

Healey Center

Sean M. Healey & AMG Center for ALS at Mass General





alsfindingacure[®]



























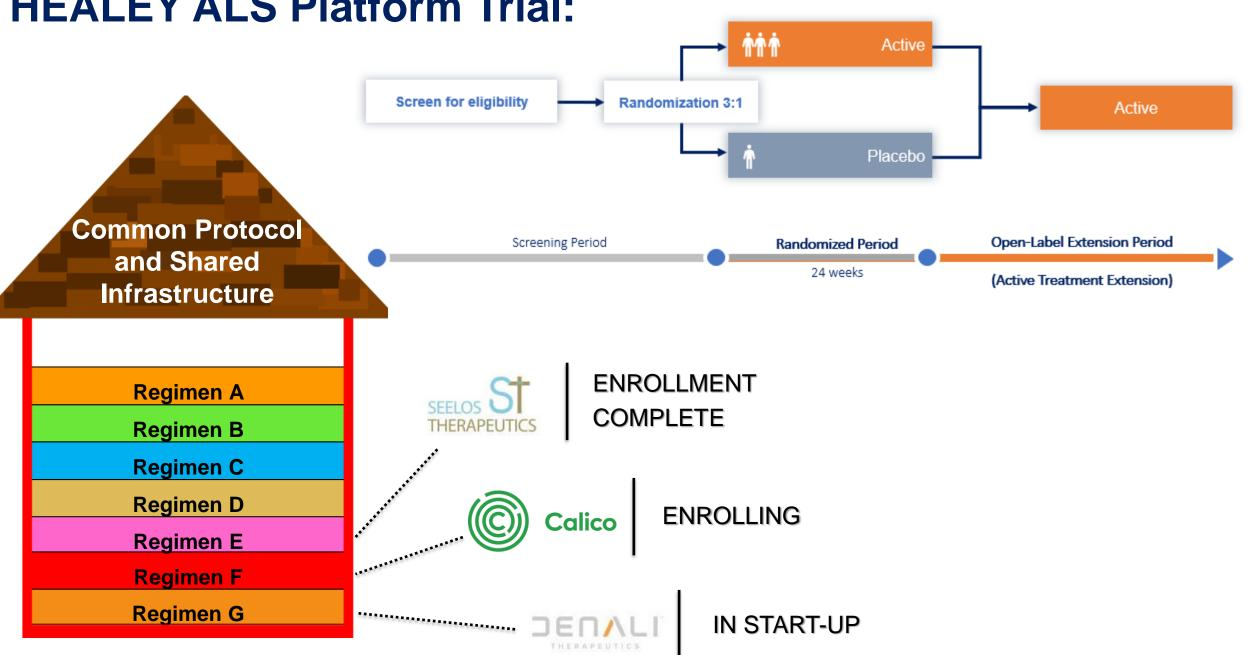


🕷 TAMBOURINE









HEALEY ALS Platform Trial:

30 Sites Currently Active for Regimen F



(as of 4/13/23)

- 🗹 Nova Southeastern University
- Essentia Health
- 🗹 Texas Neurology
- 🗹 Mass General Hospital
- 🗹 University of Nebraska
- Hospital for Special Care
- Henry Ford Hospital
- Augusta University
- Beth Israel Deaconess
- 🗹 University of Texas HSC
- ☑ University of Colorado
- 🗹 Loma Linda University
- 🗹 Ohio State University
- 🗹 Cedars Sinai Medical Center
- 🗹 Duke University
- 🖉 Wake Forest University

- 🗹 Saint Alphonsus
- 🗹 UMass Worcester
- 🗹 Lehigh Valley
- 🗹 Thomas Jefferson
- 🗹 University of South Florida
- 🗹 University of Pennsylvania
- 🗹 SUNY Upstate
- 🗹 University of Iowa
- 🗹 California Pacific Med Center
- 🗹 Houston Methodist
- 🗹 Vanderbilt University
- 🖉 University of Minnesota
- 🖾 Washington University
- Barrow Neurological Institute

Site Map & Contacts:



https://bit.ly/3g2NZr5

Checking Site Status Online

List of Participating Sites

Many sites are expected to start enrolling for Regimen F soon. Sites marked "Recruiting" are currently enrolling participants.

Sites marked "Active, Not recruiting" are active in the Platform Trial (for example, they are following participants in ongoing regimens that have already completed enrollment) but are not enrolling new

Site	State	Enrollment Status	Trial Contact Information
Mayo Clinic Florida	FL	Active, Not recruiting	<u>Jany Paulett</u>
Nova Southeastern University	FL	Recruiting	<u>Donovan Mott</u>
Phil Smith Neuroscience Institute, Holy Cross Hospital	FL	Active, Not recruiting	<u>Ashley Stepler</u>







Regimen F Resources on MGH Website

Regimen F: ABBV-CLS-7262, by Calico and AbbVie- Now Recruiting

ABBV-CLS-7262 is an investigational drug developed by Calico Life Sciences LLC in collaboration with AbbVie Inc. ABBV-CLS-7262 aims to restore function in cells affected by ALS by normalizing protein synthesis and preventing further sequestration and aggregation of TDP-43, thereby protecting neurons, and possibly slowing ALS progression.

The integrated stress response (ISR) is a fundamental transient process that regulates cell function during various stressful conditions. Tissue studies suggest that the ISR is chronically induced in people with ALS. It is proposed that TDP-43 aggregates, a hallmark feature in the motor neurons of people with ALS, could be formed by a chronically induced ISR. ABBV-CLS-7262 activates the protein complex eIF2B, which is a key regulator of the ISR. Binding of ABBV-CLS-7262 desensitizes eIF2B to stress and decreases the ISR. Reduction of the ISR restores normal protein synthesis, reduces TDP-43 sequestration in stress granules, and may decrease TDP-43 aggregation.

A prior first-in-human study of ABBV-CLS-7262 showed that this drug was well-tolerated by participants, demonstrated target engagement by increasing eIF2B enzymatic activity, and suppressed the ISR in blood cells. ABBV-CLS-7262 crossed the blood brain barrier at concentrations predicted to be efficacious in ALS. ABBV-CLS-7262 is currently being investigated in a Phase 1b study in people with ALS (NCT04948645), and will be studied further as part of the HEALEY ALS Platform Trial.

Watch this video for more information on the mechanism of action behind ABBV-CLS-7262.

Download brochure

Healey Center Sean H. Healey & AMG Center for ALS at Mass General HEALEY ALS Platform Trial Regimen F ABBV-CLS-7262 Developed by Calico Life Sciences LLC in collaboration with AbbVie Inc.

Investigational products included in the HEALEY ALS Platform Trial are selected by a team of experts after careful review of the study drug and the science supporting its treatment potential in Amyotrophic Lateral Sclerosis (ALS). Regimen F is testing an experimental medication called ABBV-CLS-7262, and the trial will involve in-person study visits every 4 to 8 weeks (about 6 visits total over the course of 24 weeks).

Please discuss the possible benefits and risks of this investigational product with your study team.

Visit our website to learn more about what to expect in the trial process:



https://bit.ly/3SIwH4X

Printable Brochures!

Regimen F Brochure Lumbar Puncture Brochure General Platform Trial Brochure

Understanding HEALEY ALS Platform Trial Study Procedures

Lumbar vertebra L1 -----

L2

Tips to Prep:

Get a good night's rest,

eat as usual, and stay

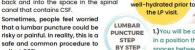
L3

1.4

1.5

A Lumbar Puncture (IP), or Spinal Tap, is a procedure to remove a small sample (IO-15mL or -1 tablespoon) of cerebrospinal fluid (CSF) from the lower spine. CSF is the fluid that surrounds the brain and spinal cord, and it contains proteins, cells, and other substances that may be important biomarkers in ALS research. During the procedure, a needle is inserted between two lumbar vertebrae (backbones) in the lower back and into the space in the spinal conal that contains CSF. Sometimes, people feel worried that a lumbar puncture could be

collect CSF!



 1.)You will be asked to sit or lie down in a position that helps widen the spaces between the bones of the lower spine.

Spinal nerve

Puncture needle

Cerebrospina fluid (CSF)



 The doctor will cleanse the skin on your lower back to reduce risk of infection, then use a small needle to inject a local anesthetic (such as ildocaine) to numb the site.
The LP needle is inserted into the space containing CSF. A special atraumatic spinal needle (Spratte) is lypically used to reduce the chance of a post-puncture headache. The doctor may need to readjust the needle if CSF cannot be drawn with the first insertion.
Spinal fluid is collected into specimen tubes for lab testing. The LP needle is removed, your back is cleaned,

I testing. The LP needle is removed, your back is cleaned, and a band-aid is placed over the LP site. 5.) For your comfort and safety, it is recommended that someone drive you to and from the LP study visit.

QUESTIONS? Prior to enrolling in a clinical trial, your study team will discuss the LP procedure with you. Please ask your study team for clarification if you have any questions while reviewing the informed consent form.



For general questions about the HEALEY ALS Platform Trial, Contact the Patient Navigator: healeyalsplatform@mgh.harvard.edu 833-425-8257 (HALT ALS)

NEALS Northeast Amyotrop Lateral Scierosis Consortium

About Regimen F:

Regimen F is a Phase 2/3 trial enrolling approximately 240 participants to

evaluate the safety and efficacy of ABBV CLS-7262 as a potential treatment for

analysis and cerebrospinal fluid collection via lumbar punctures to assess the

3 in 4 (75%) chance of being assigned to

ALS. This regimen involves biomarker

3:1 Active Drug to Placebo Ratio: Participants who enroll in this trial have a

active study drug and a 1 in 4 (25%)

chance of being assigned to placebo

during the initial 24-week randomized

Active Treatment Extension (ATE):

the ATE for ABBV-CLS-7262 upon

Participants have the option to enroll in

completion of the 24-week RCT. During

ATE, all participants will receive the

effects of ABBV-CLS-7262.

controlled trial (RCT) period.

active study drug.

To see if you may

Regimen F Webinar



Regimen F Drug Science Q&A Webinar

Hosted: Monday, March 27th

Recording Available!

https://bit.ly/3r6Nd2L

Webinar Recordings



Science & Mechanism of Action Series

Θ


March 27, 2023: ABBV-CLS-7262 Mechanism of Action & Science

Merit Cudkowicz, MD, MSc and Sabrina Paganoni, MD, PhD, along with regimen co-lead Senda Ajroud-Driss, MD and research scientists from Calico Life Sciences, presented the rationale and science behind ABBV-CLS-7262, the investigational product being tested in Regimen F of the HEALEY ALS Platform Trial, and answered questions from the audience. Watch recording | Download slides (PDF)



The ALS Association/Northeast ALS Consortium Educational Webinar

Why lumbar puncture and CSF biomarkers are important to ALS therapeutic development



Presenter: Nicholas J. Maragakis, M.D., Johns Hopkins University

Register Here:



https://bit.ly/3JTZqzN

Recording will later be available under "educational webinars" on neals.org

Patient Navigation Central resource for people living with ALS



Phone: 833-425-8257 (HALT ALS)

E-mail:healeyalsplatform@mgh.harvard.edu

Weekly webinar registration:

Catherine Small



Allison Bulat



https://bit.ly/3r6Nd2L

Upcoming Webinars:

April 20th- Weekly Q&A April 27th- Weekly Q&A ALS Link sign-up:



https://bit.ly/3o2Ds3m